

DECICOAT™ T35

water-based, sprayable thermal coating

Decicoat T35 is a water-based spray-on thermal insulation coating specially formulated with anti-condensation and corrosion protection properties. It has been developed to meet market requirements in the rail, off-shore, marine, chemical, petroleum, automotive and construction industries.

Unlike traditional insulation materials like glass wool or mineral fibre, Decicoat T35 provides a seamless and sprayable application with 100% coverage. This means Decicoat T35 successfully prevents thermal bridging.

With excellent adhesion to most metals, Decicoat T35 bonds flush with substrates even around uneven surfaces. Depending on the application requirement, it can be used as an independent solution, or to complement other insulation materials, when added protection from condensation and corrosion are required for overall thermal performance.

Condensation is associated with relative humidity, air pressure and occurs when temperature differentials between two areas pass over the 'dew point' threshold. With the right coating thickness, Decicoat T35 regulates surface temperatures of the component by inhibiting thermal transfer to effectively control the onset of condensation.

Near odourless, it complies with international fire codes for rail and marine applications, exhibiting a low spread of flame, low heat release, low toxicity and low smoke release during combustion.

SPECIFICATIONS

Colour	White
A	Pail: 19 L, 5 gal
Available	Drum: 200 L



applications

- Marine vessels: interiors of superstructures and hulls in workboats, luxury yachts and super-liners.
- Rail applications: carriage ceiling and walls
- Industrial: on the underside of metal deck roofing, metal wall cladding or shipping containers
- Applications exposed to high humidity and temperature fluctuations
- Oil & gas/offshore: interior structures of habitable areas and LNG pipelines
- Automotive: heavy vehicles, buses, trailers, tractors
- Applied in conjunction with traditional fibrous or foam insulation to improve overall thermal insulation systems
- Domestic: pipes, walls, interiors

features

- Thermal insulation, excellent anti-condensation and corrosion protection
- Eliminate thermal bridging
- Complies to international standards low spread of flame, smoke and toxicity
- Manufactured under ISO 9001 Quality Systems
- Use in conjunction with other insulation materials
- Decrease interior sound levels by damping panel resonance
- Lightweight, non-sag formulation with excellent adhesion to various metal substrates
- Long-lasting, cures to a hard chip, UV and moisture-resistant finish
- Water-based compound no volatile solvents or thinners required for cleaning - low odour environment
- No primer required easy, fast and seamless application
- Sprayable air gun or airless spray system









PRODUCT SPECIFICATIONS

Colour	UOM	Weight	Consumption for 1 mm (0.04 in) DFT. Includes allowance for up to 10% material shrinkage	Service temp range (max short term)	Application guidance
	19 L (5 gal)	0.39 kg/m²/mm DFT (0.08 lb/ft²/mm DFT)	1.1 L/m² (0.027 gal/ft²)	-40 °C to 120 °C (-40 °F to -248 °F)	Minimum recommended application: 0.5 mm DFT
White	White pail 200 L drum				General purpose installation: 2 mm DFT
					Other thicknesses as per specification or requirement

To achieve a desired dry film thickness, provision for material shrinkage of up to 10% on average should be included when applying a wet coating. Storage: Store between 10 $^{\circ}$ C to 45 $^{\circ}$ C (50 $^{\circ}$ F to 113 $^{\circ}$ F).

 $Shelf \it Life: 24\ months\ from\ receiving\ goods\ (stored\ under\ recommended\ conditions).$

MATERIAL PROPERTIES

Test method	Property	Report	Results	
IMO FTP Part 5	Surface flammability	376675		
IMO FTP Annex 2	Smoke and toxicity	376675	Complies for Bulkhead, walls and ceiling linings up to 2 mm	
MED B	EC Type Certificate (Module B) for Marine Equipment Directive	MEDB00007RS	thickness on metallic substrate.	
MED D	EC Type Certificate (Module D) for Marine Equipment Directive	MEDD000028J	USCG Type approval granted.	
EN 45545-2 (ISO 5658-2)	Spread of flame			
EN 45545-2 (ISO 5660-1 : 50kWm-2)	Heat release rate by cone calorimeter	503996	R1, R7, R8, HL3	
EN 45545-2 (ISO 5659-2 : 50kWm-2)	Smoke generation (optical density)			
RISSB AS 7529	Material fire performance	376677, 376678, 376679	Complies with requirements for combustible component material in Locomotive and Passenger rolling stock.	
ASTM E 162	Surface flammability	101731845MID-001c	Complies for US (FRA) Federal railroad administration	
ASTM E 662	Optical Density of Smoke Generated	101731845MID-002c	requirements and requirements of NFPA 130 - Complies for US (DOT) Department of transportation requirements for	
ASTM E 800 (SMP-800C)	Gases Present or Generated During Fires	101731845MID-003c	acoustic insulation of transit bus and vans (Docket 90A).	
FMVSS 302	Flammability of interior materials	20713JY	Complies to the requirements of US (DOT) Department of transportation for occupant compartments of motor vehicles.	





703IP



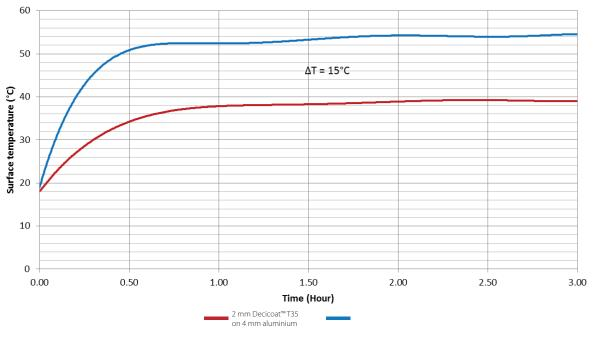
CHEMICAL RESISTANCE

	UV	Water	Petrol	Diesel	10% HCl solution	10% NaOH solution	Permeability (ASTM1653) (Report no. 19013BD1)
2	2000+ hours	Excellent	Good	Good	Good	Good	< 3 metric perms

THERMAL PERFORMANCE

Thermal conductivity (ISO 8302)	
(Report no. 332/13)	
0.07 Wm ⁻¹ K ⁻¹	

Surface temperature comparison with radiated heat



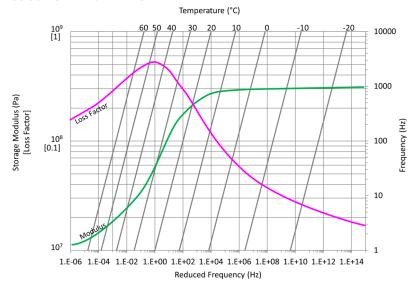
Report no.20613BD1





Pyrotek.

ACOUSTIC PERFORMANCE



Tested to ISO 6721-5:1996 Report Number: 06424CD

How to read a reduced frequency nomogram:

- 1. Start by selecting the frequency (Hz) on the right-hand vertical axis
- 2. Follow this value horizontally to the left to where the diagonal temperature isotherm intersects.
- 3. Draw a vertical line through the frequency and isotherm intersection, find the point where this line intersects the modulus and loss factor curves.
- 4. Draw horizontal lines from these points to the lefthand vertical axis to read the values.

SYSTEM LOSS FACTOR

Temp (°C)	SLF at 2:1 Ratio on Steel	Noise reduction (dB) on a large panel	SLF at 2:1 Ratio on aluminium	Noise reduction (dB) on a large panel
-10	0.013	11.21	0.026	14.22
0	0.013	11.21	0.026	14.22
10	0.018	12.50	0.036	15.51
20	0.037	15.68	0.074	18.69
30	0.028	14.47	0.056	17.48
40	0.021	13.22	0.042	16.23
50	0.019	12.72	0.037	15.73

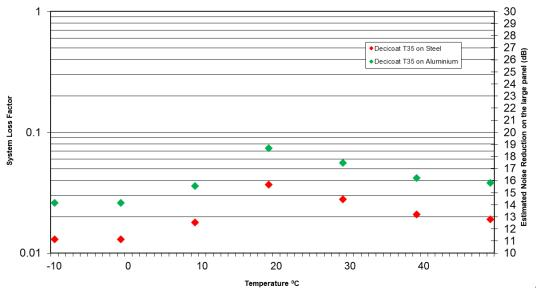
DECAY RATE AS PER ISO 7626-5:1994

Sample	Decay Rate (dB/sec)
1 mm steel	38
1mm steel with 2mm Decicoat T35 coating	3500

Test report: 20613BD1

Test report: 34623CD

Conversion of system loss factor to estimated noise reduction on the large panel (dB) over range of temperatures as tested to ASTM E756-83. The system being a ratio 2:1 coating to steel/aluminium substrate.



For further information and contact details, please visit our website pyroteknc.com Caveats: Specifications are subject to change without notice. The data in this document is typical of average values based on tests by independent laboratories or by the manufacturer and are indicative only. Materials must be tested under intended service conditions to determine their suitability for purpose. The conclusions drawn from acoustic test results are as interpreted by qualified independent testing authorities. Nothing here releases the purchaser/user from responsibility to determine the suitability of the product for their project needs. Aways seek the opinion of you action, mechanical and fire engineer on data presented by the manufacturer. Due to the wide variety of individual projects, Pyrotek is not responsible for differing outcomes from using their products. Pyrotek disclaims any liability for dramages or consequential loss as a result of reliance solely on the information or of the products, processes or equipment to which this Information or of the products, processes or equipment to which this Information or of the products, processes or equipment to which this Information or of the products, processes or equipment to which this Information or of the products, processes or equipment to which this Information or Page refers will not infining any third party's patents or rights.

DISCLAIMER: This document is covered by Pyrotek standard Disclaimer, Warranty and © Copyright clauses. See pyroteknc.com/disclaimer.



